

Recombinant CD50 / ICAM3 Antibody

Rabbit Monoclonal Antibody [Clone ICAM3/2873R]

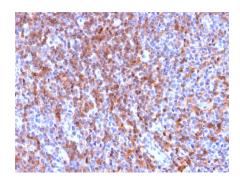
Catalog No	Format	Size
3385-RBM6-P0	Purified Ab with BSA and Azide at 200ug/ml	20 ug
3385-RBM6-P1	Purified Ab with BSA and Azide at 200ug/ml	100 ug
3385-RBM6-P1ABX	Purified Ab WITHOUT BSA and Azide at 1.0mg/ml	100 ug

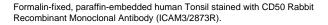
Applications	Tested Dillution	Note
Immunohistochemistry (IHC)	1-2ug/ml	30 min at RT. Staining of formalin-fixed tissues requires heating tissue sections in 10mM Tris with 1mM EDTA, pH 9.0, for 45 min at 95°C followed by cooling at RT for 20 minutes


Product Details		
Clone	ICAM3/2873R	
Gene Name	ICAM3	
Immunogen	Recombinant full-length human ICAM3 protein	
Host	Rabbit	
Clonality	Monoclonal	
Isotype / Light Chain	IgG / Kappa	
Mol. Weight of Antigen	110-160kDa	
Cellular Localization	Membrane	
Species Reactivity	Human	
Positive Control	HL-60 or THP-1 cells. Lymph node and tonsil.	

^{*}Optimal dilution for a specific application should be determined.

Product Images for Recombinant CD50 / ICAM3 Antibody







SDS-PAGE Analysis of Purified CD50 Rabbit Recombinant Monoclonal Antibody (ICAM3/2873R). Confirmation of Purity and Integrity of Antibody.

Specificity & Comments

Recognizes the D1 domain of an N-glycosylated glycoprotein of 120kDa with intra-chain disulfide bonds, identified as CD50 or ICAM-3 (Leucocyte Workshop VI). CD50 is the major ligand for LFA-1 (CD11a/CD18) and may have signaling role to increase adhesion. It is expressed on thymocytes and T lymphocytes and is resistant to treatment with phosphatidylinositol (PI) phospholipase C. This MAb is excellent for staining of formalin/paraffin tissues.

Supplied As

200ug/ml of Ab Purified from Bioreactor Concentrate by Protein A/G. Prepared in 10mM PBS with 0.05% BSA & 0.05% azide. Also available WITHOUT BSA & azide at 1.0mg/ml.

Storage and Stability

Antibody with azide - store at 2 to 8°C. Antibody without azide - store at -20 to -80°C. Antibody is stable for 24 months. Non-hazardous. No MSDS required.

Research Areas

Cardiovascular, Immunology, Mitochondria Marker



Limitations and Warranty

This antibody is available for research use only and is not approved for use in diagnosis. There are no warranties, expressed or implied, which extend beyond this description. Company is not liable for any personal injury or economic loss resulting from this product.

